
## Imperial College London





Health outcomes in Undernutrition: the role of nutrients, gut dysfunction and the gut microbiome (HUNGer)



## <u>H</u>ealth outcomes in <u>U</u>ndernutrition: the role of <u>N</u>utrients, <u>G</u>ut dysfunction and the gut microbiome (HUNGer)

The HUNGer consortium is comprised of a multi-disciplinary, multi-national consortium of world leading researchers, with expertise in physiology and nutrition, through to clinical research, public health and agriculture in LMIC settings. The HUNGer consortium was awarded the MRC Confidence in Global Nutrition and Health award in 2018.

The HUNGer consortium is developing a programme of work that will directly address United Nations Sustainable Development Goal 2 (SDG-2): *End hunger, achieve food security and improve nutrition, and promote sustainable agriculture*. We believe there are a number of critical unanswered questions regarding the role of the gut in undernutrition, which if answered could significantly improve the effective management and prevention of undernutrition.

The following document represents the consensus opinion of the HUNGer consortium concerning the key challenges that currently limit the effective management and prevention of undernutrition and the most promising potential solutions.

### In Summary

- Despite the success of current nutritional therapies there remains significant morbidity and mortality associated with all types of undernutrition.
- Despite the negative impact of undernutrition on the gut, there has been little focus on restoring and maintaining gut functional capacity.
- We believe there is an urgent need for improved assessment methods of gut functional capacity, in particular for digestion and absorption.
- We believe that gut functional capacity can be improved with the supply of fermentable carbohydrates.
- We believe optimisation of amino acid availability is required for the restoration of normal gut functional capacity.
- Legumes offer the potential to restore gut functional capacity, in a food structure which delivers these nutrients to appropriate sites in the gut.
- Legumes provide a locally available, environmentally friendly, culturally acceptable, sustainable and affordable solution for restoring gut health, not an emergency fix.
- To accelerate the achievement of the UN Sustainable Development Goals for improved nutrition and health, there is an urgent need for population-based solutions to reverse the current trend of declining legume consumption in most low- and middle-income countries (LMICs).
- The HUNGer consortium will take a multi-national, multi-disciplinary food-based approach which will enhance gut function with the aim of improving acute and chronic health outcomes, in LMIC populations with undernutrition and populations at risk of undernutrition.



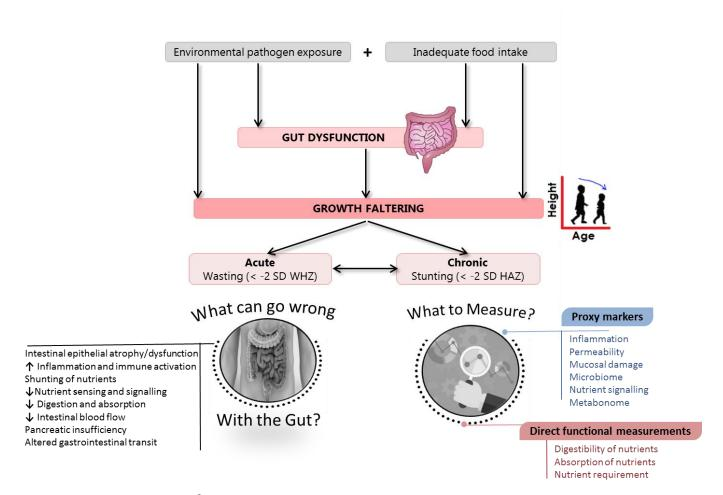


Fig 1. HUNGer consensus of target issue
HAZ = height-for-age Z-scores; WAZ= weight-for-age Z-scores

Despite the success of current nutritional therapies there remains significant morbidity and mortality associated with all types of undernutrition.

Globally, it is estimated that 45% of the 5.6 million child deaths can be attributed to undernutrition. Undernutrition manifests as wasting, stunting and underweight; In 2018, and estimated 151 million children under the age of 5 years are stunted, and 51 million children are wasted. In addition to health, undernutrition has implications for economic growth. The majority of undernutrition occurs in low- and middle-income countries (LMICs). Severe acute malnutrition (SAM) and severe stunting (severe chronic malnutrition) are both life-threatening conditions. Despite, current

treatments that aim to reverse the nutritional status of individuals with undernutrition, there is still significant morbidity and mortality.

# Despite the negative impact of undernutrition on the gut, there has been little focus on restoring and maintaining gut functional capacity.

Intestinal structure and function are impaired in undernutrition contexts. The greater the degree of structural impairment the worse the clinical outcomes, such as poor linear growth, sepsis and death. However, despite this our understanding of the complex interactions between undernutrition, environmental exposures and functional changes in the gut is limited. Current expert recommendations



are aimed at restoring the nutritional deficit but do not target gut functional capacity. Persistent gut dysfunction is likely to compromise nutritional rehabilitation, long-term growth and development. To accelerate the reduction in the global burden of undernutrition, we believe there is an urgent need for evidence-based nutritional interventions, aimed specifically, at restoring gut functional capacity.

# We believe there is an urgent need for improved assessment methods of gut functional capacity, in particular for digestion and absorption.

Gut function encompasses the domains of digestion and absorption, barrier function, immune function, architecture, microbiome and motility. There is a lack of consensus in which are the best methods for assessing gut function in population studies. To date, studies have largely focused on barrier function and inflammation. Digestive and absorptive capacity remain largely neglected. Although changes in the gut microbiome are evident in undernutrition, the extent to which these contribute to gut functional capacity is unclear. Given the fundamental importance of digestion and absorption, in vivo methods to assess these domains are needed to direct evidencebased nutritional interventions in populations at risk of undernutrition.

## We believe that gut functional capacity can be improved with the supply of fermentable carbohydrates.

Colonic microbial fermentation of carbohydrates leads to the generation of short-chain fatty acids (SCFAs). These have a positive influence on gut integrity and nutritional health by improving energy yield, production of vitamins and the stimulation of gut homeostasis, including antipathogen activities. Evidence suggests that the microbiota of children with undernutrition is

immature and lacks the diversity needed to ferment a wide range of carbohydrates. Current ready-to-use therapeutic food (RUTF) does not address the fermentable carbohydrate needs of the gut microbiota. Our preliminary observations collected from children with SAM receiving legume supplementation, have showed that there are positive changes in the inter-relationships of normal gut microbes, intestinal permeability, and markers of gut barrier dysfunction and immune dysregulation. Therefore, we believe that there is an urgent need to define the fermentative capacity of the microbiome in undernutrition; this data would underpin the rational design of RUTF enriched with fermentable carbohydrate, which would improve gastrointestinal function. It is crucial to determine the effectiveness of these interventions in long term studies of gut functional capacity and health of the child.

# We believe optimisation of amino acid availability is required for the restoration of normal gut functional capacity.

Normal gut function requires an adequate daily supply of amino acids, but this requirement is increased during a period of restoration of normal gut functional capacity. Despite this, accurate combined measurements of protein digestibility and amino acid absorption are largely missing from all available studies on gut function. Intestinal barrier functions are achieved primarily by regulating mucin synthesis and tight junction proteins, which are critical in maintaining optimal gut health. As well as being essential for digestive enzyme secretions, Amino acids have trophic and cytoprotective effects on gut integrity, which supports linear growth and health. Human data has also highlighted that dietary intake of essential amino acids is insufficient in children with undernutrition. Therefore, securing a correct amino acid balance may be effective in improving



linear growth as well as supporting optimal gut function.

Legumes offer the potential to restore gut functional capacity, in a food structure which delivers these nutrients to appropriate sites in the gut.

Legumes are rich in the protein, fermentable carbohydrates, minerals and phytochemicals necessary to improve and sustain gut functional capacity and support a healthy gut microbiota. Their amino acid composition is complementary to commonly consumed staple cereals in LMIC. The matrix structure of legumes, is such that processing and formulation can be used to target the delivery of nutrients to the appropriate sites in the gastrointestinal tract. However, antinutrients such as phytates, polyphenols, trypsin-inhibitors and saponins, which are also present, can modulate the availability of key nutrients. Further research is required to ameliorate their effect using genetics, breeding and post-harvest processing approaches. Legumes should be a key component of a healthy and sustainable diet in populations at risk of undernutrition.

Legumes provide a locally available, environmentally friendly, culturally acceptable, sustainable and affordable solution for restoring gut health, not an emergency fix.

Legumes are grown worldwide. Varieties adapted to local climates and agronomic conditions can be utilised to address nutritional requirements of local populations. They can grow in harsh environmental conditions, most are rain fed, with minimal transport requirements and agronomic inputs, meaning their environmental impact is less than most cereals. Their resilience, including pest resistance, ensures security of the local food supply chain. Legumes fix nitrogen and so allow farmers to improve soil quality and aid in nutrient cycling of

soils. Although, legumes are more expensive than most cereals, they are a much cheaper protein source compared with animal protein. Once nutritionally improved legume crops are introduced into the food chain, increased demand will provide additional and sustainable markets for farmers. We believe adoption of these legume crops into the diet will maintain healthy gut function in a sustainable, long term manner, reducing the dependence on rescue therapies to treat undernutrition.

To accelerate the achievement of the UN Sustainable Development Goals for improved nutrition and health, there is an urgent need for population-based solutions to reverse the current trend of declining legume consumption in most low- and middle-income countries (LMICs).

In recent decades, legume consumption has steadily declined in LMIC, which is attributable to shifting dietary patterns and consumer preferences. To ensure the benefits of consuming legumes is realised, it is necessary to empower consumers to create demand and influence governmental policy on agricultural production and consumption, procurement and distribution in school and community based-feeding programmes which will include a nutrition education component to further raise awareness of the value of legumes for a balanced diet. The creation of appealing, convenient and affordable legumebased recipes and products is an essential step in maintaining levels of legume consumption and their associated health benefits. Farmers need incentives and improved legume value chains. We believe legume varieties should be optimised for better nutrition and climate resilience to accelerate progress towards global nutrition and health targets and as an investment in the human capital development of countries.

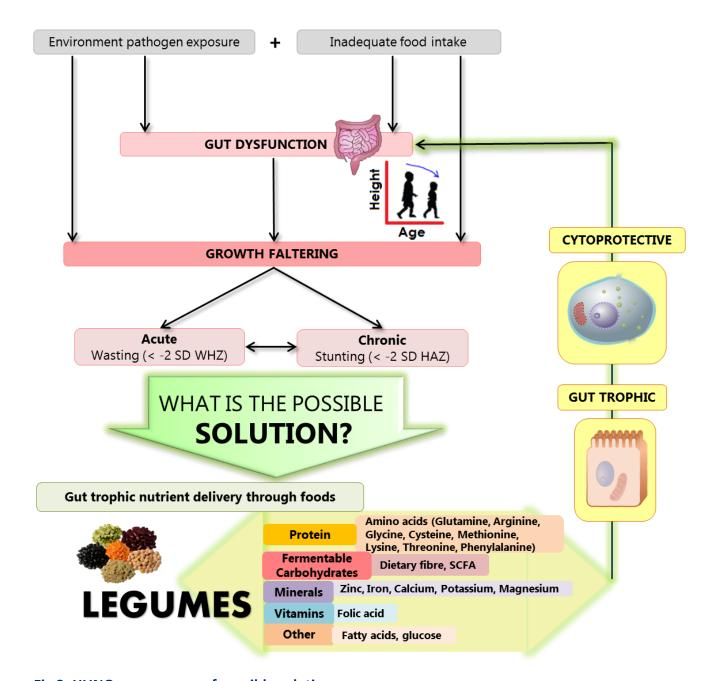


Fig 2. HUNGer consensus of possible solution

The HUNGer consortium will take a multi-national, multi-disciplinary food-based approach which will enhance gut function with the aim of improving acute and chronic health outcomes, in LMIC populations with undernutrition and populations at risk of undernutrition.



#### **Consortium members**

Gael Delamare Campden BRI Group
Dr Kanta Chandwe Children's Hospital-UTH

Dr Warren Lee Food and Agriculture Organization of the United Nations

Dr Lesley Drake Imperial College London **Prof Gary Frost** Imperial College London **Prof Elaine Holmes** Imperial College London Imperial College London Dr Aaron Lett Prof Kath Maitland Imperial College London Prof Julian Marchesi Imperial College London Dr Jonathan Swann Imperial College London Dr Alex Thompson Imperial College London Imperial College London Kevin Walsh

Dr Victor Owino International Atomic Energy Agency

Prof Claire Domoney John Innes Centre

Abimbola Adesanmi National Home grown School Feeding Programme, University of Ibadan

Dr Jennifer Ahn-Jarvis Quadram Institute Bioscience Dr Kendall Corbin Quadram Institute Bioscience Dr Cathrina Edwards Quadram Institute Bioscience Dr Suzanne Harris Quadram Institute Bioscience Dr Fred Warren Quadram Institute Bioscience Prof Peter Wilde Quadram Institute Bioscience Dr Claire Bourke Queen Mary University of London Prof Andrew Prendergast Queen Mary University of London Dr Ruairi Robertson Queen Mary University of London

Prof Paul Kelly Queen Mary University of London and University of Zambia School of Medicine

Dr Sarita Devi
Dr Anura Kurpad
St. John's Research Institute
University of Copenhagen
University of Glasgow



#### **Bibliography**

Akibode, S. and Maredia, M. K. 2012. *Global and Regional Trends in Production, Trade and Consumption of Food Legume Crops.* Report submitted to the CGIAR Special Panel on Impact Assessment, 27 March 2011.

Bundy, D. A. P., de Silva, N., Horton, S., Patton, G. C., Schultz, L., Jamison, D. T. and Disease Control Priorities-3 Child and Adolescent Health and Development Authors Group. 2017. Investment in child and adolescent health and development: Key messages from Disease Control Priorities, 3rd Edition. *Lancet*, 391(10121):687-699.

CGIAR. 2016. 10-year research strategy for pulse crops. Dubai. pp 55. FAO. 2018. Protein quality assessment in follow-up formula for young children and ready to use therapeutic foods. Rome. 50 pp.

Devi, S., Varkey, A., Sheshshayee, M. S., Preston, T. and Kurpad, A. V. 2018. Measurement of protein digestibility in humans by a dual-tracer method. *American Journal of Clinical Nutrition*, 107:1-8.

Flint, H. J., Scott, K. P., Louis, P. and Duncan, S. H. 2012. The role of the gut microbiota in nutrition and health. *Nature Reviews Gastroenterology and Hepatology*, 9(10):577-589.

Minocha, S., Thomas, T. and Kurpad, V. 2017. Dietary Protein and the Health-Nutrition-Agriculture Connection in India. *Journal of Nutrition*, 147: 1243-1250.

Owino, V., Ahmed, T., Freemark, M., Kelly, P., Loy, A., Manary, M. and Loechl, C. 2016. Environmental Enteric Dysfunction and Growth Failure/Stunting in Global Child Health. *Pediatrics*, 138(6).

Robertson, R. C., Manges, A. R., Finlay, B. B. and Prendergast, A. J. (2018). The Human Microbiome and Child Growth – First 1000 Days and Beyond. *Trends in Microbiology*.

Robinson, K., Deng, Z., Hiou, Y. and Zhang, G. 2015. Regulation of the Intestinal Barrier Function by Host Defense Peptides. *Frontiers in Veterinary Science*, 2(57): 1-17

Semba, R. D., Shardell, M., Sakr Ashour, F. A., Moaddel, R., Trehan, I., Maleta, K. M., Ordiz, M. I., Kraemer, K., Khadeer, M. A., Ferrucci, L. and Manary, M. J. 2016. Child Stunting is Associated with Low Circulating Essential Amino Acids. *EBioMedicine*, 6:246–252.

Subramanian, S., Huq, S., Yatsunenko, T., Haque, R., Mahfuz, M., Alam, M. A., Benezra, A., DeStefano, J., Meier, M. F., Muegge, B. D., Barratt, M. J., Van Arendonk, L. G., Zhang, Q., Province, M. A., Petri, W. A. Jr, Ahmed, T. and Gordon, J. I. 2014. Persistent gut microbiota immaturity in malnourished Bangladeshi children. *Nature*, 510(7505):417-421.

Talbert, A., Thuo, N., Karisa, J., Chesaro, C., Ohuma, E., Ignas, J., Berkley, J. A., Toromo, C., Atkinson, S., Maitland, K., Berkley, J. A., Shebbe, M., Peshu, N., English, M. and Newton, C. R. 2006. Children

### Imperial College London



with severe malnutrition: can those at highest risk of death be identified with the WHO protocol? *PLoS medicine*, 3(12):e500.

Tilman, D. and Clark, M. 2014. Global diets link environmental sustainability and human health. *Nature*, 515(7528): 518–522.

United Nations Children's Fund (UNICEF) WHO, International Bank for Reconstruction and, Bank DTW: Levels and trends in child malnutrition: key findings of the 2018 Edition of the Joint Child Malnutrition Estimates. In. Geneva; 2018.